

CFD Code Acceleration on Hybrid Many-Core Architectures

Austen C. Duffy

Introduction

GPU Computing Background Related Work

Accelerating FUN3D

Test Problems

Results

Speedup Scaling Discussion

Conclusion

CFD Code Acceleration on Hybrid Many-Core Architectures

Austen C. Duffy

NASA Langley Research Center

August 2, 2010



CFD Code Acceleration on Hybrid Many-Core Architectures

Austen C. Duff

Introduction GPU Computing Background

Accelerating FUN3D

Test Problems

Results

Speedup Scaling Discussior

Conclusion

This work is with

 Dana Hammond - NASA Langley Research Center, Computational Aerosciences Branch

 Eric Nielsen - NASA Langley Research Center, Computational Aerosciences Branch

▲□▶ ▲□▶ ▲□▶ ▲□▶ □ のQ@



Outline

CFD Code Acceleration on Hybrid Many-Core Architectures

Austen C. Duffy

Introduction

GPU Computing Background Related Work

Accelerating FUN3D

Test Problems

Results

Speedup Scaling Discussion

Conclusion

1 Introduction

GPU Computing Background
 Related Work

▲ロト ▲帰 ト ▲ヨト ▲ヨト - ヨ - の々ぐ

Accelerating FUN3D

3 Test Problem

4 Results

- Timing Speedup
- Scaling
- Discussion

5 Conclusion



Introduction

CFD Code Acceleration on Hybrid Many-Core Architectures

Austen C. Duffy

Introduction

GPU Computin Background Related Work

Accelerating FUN3D

Test Problems

Results

Speedup Scaling Discussion

Conclusion

The Age of Hybrid Computing

High performance computing systems are undergoing a rapid shift towards the coupling of add-on hardware, such as graphics processing units (GPUs), Cell processors, and field programmable gate arrays (FPGAs), with traditional multicore CPU's.

These emerging systems are referred to as 'hybrid' or 'heterogeneous' computing architectures, the hardware components are referred to as 'accelerators' or 'application accelerators'



Pros and Cons

CFD Code Acceleration on Hybrid Many-Core Architectures

Austen C. Duffy

Introduction

GPU Computing Background Related Work

Accelerating FUN3D

Test Problems

Results

Speedup Scaling Discussion

Conclusion

Hybrid architectures benefit from

- Additional fine grain parallelism at the node level
- Better price to performance ratios (1 TFLOP peak from a single GPU)

▲ロト ▲帰 ト ▲ヨト ▲ヨト - ヨ - の々ぐ

Lower energy consumption per TFLOP

But software applications require

- Special (and perhaps more difficult) coding
- Abundant parallelism
- Efficient ways to share limited add on resources



Energy Efficiency

CFD Code Acceleration on Hybrid Many-Core Architectures

Austen C. Duffy

Introduction

GPU Computing Background Related Work

Accelerating FUN3D

Test Problems

Results

Speedup Scaling Discussion

Conclusion

The top 8 computers on the June 2010 Green 500 list are all hybrid architectures $% \left({{\left[{{{\rm{T}}_{\rm{T}}} \right]}_{\rm{T}}} \right)$

- Accelerator-based supercomputers on The Green500 List have average efficiency of 554 MFLOPS/W
- Traditional supercomputers average efficiency is at a much lower 181 MFLOPS/W.
- The top 3 use a combination of Cell processors and FPGAs, with no traditional CPUs

▲ロト ▲帰 ト ▲ヨト ▲ヨト - ヨ - の々ぐ

http://www.green500.org/lists.php



Emerging Challenges

CFD Code Acceleration on Hybrid Many-Core Architectures

Austen C. Duffy

Introduction

- GPU Computing Background Related Work
- Accelerating FUN3D
- Test Problems
- Results
- Timing -Speedup Scaling Discussion
- Conclusion

- Developing efficient algorithms for hybrid clusters Ground up approach
- Updating old software to make best use of newly available hardware - Accelerator Models
- Models for sharing a single GPU among multiple CPU cores



Notable Hybrid HPC's

CFD Code Acceleration on Hybrid Many-Core Architectures

Austen C. Duffy

Introduction

GPU Computing Background Related Work

Accelerating FUN3D

Test Problems

Results

Speedup Scaling Discussion

Conclusion

As of June 2010, these hybrid computers ranked among the 10 fastest in the world.

- #2 Nebulae National Supercomputing Center in Shenzen, China. 9280 Intel Xeon 6 core CPUs, 4640 Nvidia Tesla C2050 GPUs (numbers etimated)
- #3 Roadrunner Los Alamos. 6,480 AMD Opteron Dual Core CPUs, 12,960 IBM PowerXCell 8i Cell Processors

▲ロト ▲帰 ト ▲ヨト ▲ヨト - ヨ - の々ぐ

#7 Tianhe-1 - National SuperComputer Center in Tianjin, China. 6144 Intel Xeon dual core CPUs, 5120 ATI GPUs



Emerging Trends for Hybrid Many-Core Clusters

CFD Code Acceleration on Hybrid Many-Core Architectures

Austen C. Duff

Introduction

GPU Computing Background Related Work

Accelerating FUN3D

Test Problems

Results

Speedup Scaling Discussion

Conclusion

Note that the older Tianhe-1 has a CPU core to GPU ratio of 2:1, while the newer Nebulae is 12:1

As CPU manufacturers continue to add more cores per chip, the number of CPU cores per GPU in a hybrid cluster will undoubtedly continue to increase due to high cost and power consumption of computational GPUs.

- Cost: Intel Xeon X5670 6 core CPU costs about \$1500, NVIDIA Tesla C2050 GPUs are about \$2300 each
- Power: The X5670 requires 95W, each additional C2050 adds 250W

くしゃ 本面 アメヨア メヨア しゅうぐう



GPU Architectures

CFD Code Acceleration on Hybrid Many-Core Architectures

Austen C. Duffy

Introduction

GPU Computing Background Related Work

Accelerating FUN3D

Test Problems

Results

Speedup Scaling Discussion

Conclusion

GPU architectures differ significantly from CPU architectures, allocating chip space to many identical SIMD type functional units optimized for graphics rendering, as opposed to many different special purpose units found on CPUs. Until recently, GPUs have suffered from

- Lack of true L1 and L2 caches
- Lack of double precision or slow DP when available
- Limited accuracy
- Serial kernel execution
- bit flip errors (no ECC support)



Memory Hierarchy

CFD Code Acceleration on Hybrid Many-Core Architectures

Austen C. Duffy

Introduction

GPU Computing Background Related Work

Accelerating FUN3D

Test Problems

Results

Speedup Scaling Discussion

Conclusion

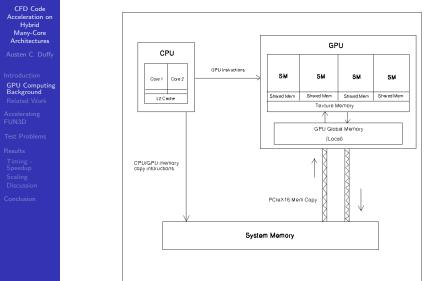
 ${\sf GPU}$ memory layouts are slightly different than those in a cpu... in order of fastest access speed we have

- Registers: Fixed number per Streaming Multiprocessor (SM), spills go to local memory if true cache absent
- Constant Memory: Stored in Global, only fast when cached, difficult to use properly
- Shared Memory: Similar to L1 cache
- Texture: Similar to L2 cache
- Local: stored in global memory, just as slow
- Global: Big, slowest, but still much faster than CPU memory

▲□▶ ▲□▶ ▲□▶ ▲□▶ ▲□ ● ● ●



GPU Memory Access



◆□▶ ◆□▶ ◆□▶ ◆□▶ □□ - のへぐ



Latest Fermi Architecture

CFD Code Acceleration on Hybrid Many-Core Architectures

Austen C. Duffy

Introduction

GPU Computing Background Related Work

Accelerating FUN3D

Test Problems

Results

Speedup Scaling Discussion

Conclusion

The latest generation GPU architecture from Nvidia, codenamed 'Fermi', makes significant leaps in GPU computing capabilities

- Better IEEE 754-2008 Compliance = More Accurate Results
- Faster Double Precision (up to 8X)
- Introduction of true L1 and L2 Caches
- Concurrent Kernel Execution
- ECC memory support

NVIDIA's Next Generation CUDA Compute Architecture: Fermi. Whitepaper, NVIDIA Corp. 2009



NVIDIA Fermi Chip

CFD Code Acceleration on Hybrid Many-Core Architectures

Austen C. Duffy

Introduction

GPU Computing Background Related Work

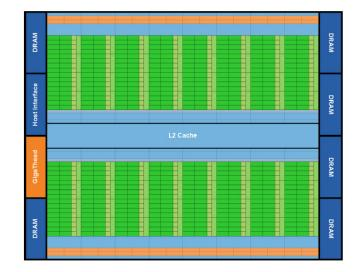
Accelerating FUN3D

Test Problems

Results

Speedup Scaling

Conclusion



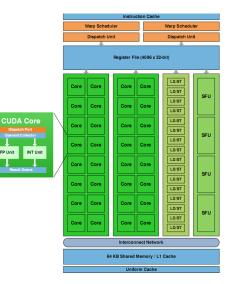


Fermi Streaming Multiprocessor (SM)

FP Unit



GPU Computing Background



◆□▶ ◆□▶ ◆□▶ ◆□▶ ●□



Differences between the latest CPUs and Fermi GPUs

CFD Code Acceleration on Hybrid Many-Core Architectures

Austen C. Duffy

Introduction

GPU Computing Background Related Work

Accelerating FUN3D

Test Problems

Results

Timing -Speedup Scaling Discussion

Conclusion

Fermi GPUs

- Cores: 448-480 (512 in the future)
- Execution Units: 1 FP, 1 INT
- Tasks: Data Parallel
- Threads: Thousands, lightweight, low overhead
- 32 cores per SM, which acts more like a CPU core

AMD and Intel CPUs

- Cores: 6-12
- Execution Units: Numerous, including FP, INT, ALU, SIMD

< □ > < 同 > < □ > < □ > < □ > < □ > < □ > < □ > < □ > < □ > < □ > < □ > < □ > < □ > < □ > < □ > < □ > < □ > < □ > < □ > < □ > < □ > < □ > < □ > < □ > < □ > < □ > < □ > < □ > < □ > < □ > < □ > < □ > < □ > < □ > < □ > < □ > < □ > < □ > < □ > < □ > < □ > < □ > < □ > < □ > < □ > < □ > < □ > < □ > < □ > < □ > < □ > < □ > < □ > < □ > < □ > < □ > < □ > < □ > < □ > < □ > < □ > < □ > < □ > < □ > < □ > < □ > < □ > < □ > < □ > < □ > < □ > < □ > < □ > < □ > < □ > < □ > < □ > < □ > < □ > < □ > < □ > < □ > < □ > < □ > < □ > < □ > < □ > < □ > < □ > < □ > < □ > < □ > < □ > < □ > < □ > < □ > < □ > < □ > < □ > < □ > < □ > < □ > < □ > < □ > < □ > < □ > < □ > < □ > < □ > < □ > < □ > < □ > < □ > < □ > < □ > < □ > < □ > < □ > < □ > < □ > < □ > < □ > < □ > < □ > < □ > < □ > < □ > < □ > < □ > < □ > < □ > < □ > < □ > < □ > < □ > < □ > < □ > < □ > < □ > < □ > < □ > < □ > < □ > < □ > < □ > < □ > < □ > < □ > < □ > < □ > < □ > < □ > < □ > < □ > < □ > < □ > < □ > < □ > < □ > < □ > < □ > < □ > < □ > < □ > < □ > < □ > < □ > < □ > < □ > < □ > < □ > < □ > < □ > < □ > < □ > < □ > < □ > < □ > < □ > < □ > < □ > < □ > < □ > < □ > < □ > < □ > < □ > < □ > < □ > < □ > < □ > < □ > < □ > < □ > < □ > < □ > < □ > < □ > < □ > < □ > < □ > < □ > < □ > < □ > < □ > < □ > < □ > < □ > < □ > < □ > < □ > < □ > < □ > < □ > < □ > < □ > < □ > < □ > < □ > < □ > < □ > < □ > < □ > < □ > < □ > < □ > < □ > < □ > < □ > < □ > < □ > < □ > < □ > < □ > < □ > < □ > < □ > < □ > < □ > < □ > < □ > < □ > < □ > < □ > < □ > < □ > < □ > < □ > < □ > < □ > < □ > < □ > < □ > < □ > < □ > < □ > < □ > < □ > < □ > < □ > < □ > < □ > < □ > < □ > < □ > < □ > < □ > < □ > < □ > < □ > < □ > < □ > < □ > < □ > < □ > < □ > < □ > < □ > < □ > < □ > < □ > < □ > < □ > < □ > < □ > < □ > < □ > < □ > < □ > < □ > < □ > < □ > < □ > < □ > < □ > < □ > < □ > < □ > < □ > < □ > < □ > < □ > < □ > < □ > < □ > < □ > < □ > < □ > < □ > < □ > < □ > < □ > < □ > < □ > < □ > < □ > < □ > < □ > < □ > < □ > < □ > < □ > < □ > < □ > < □ > < □ > < □ > < □ > < □ > < □ > < □ > < □ > < □ > < □ > < □ > < □ > < □ > < □ > < □ > <

- Tasks: All, highly robust
- Threads: 6-12, heavy, significant overhead



Relevant Quote

CFD Code Acceleration on Hybrid Many-Core Architectures

Austen C. Duffy

Introduction

GPU Computing Background Related Work

Accelerating FUN3D

Test Problems

Results

Timing -Speedup Scaling Discussion

Conclusion

"I know how to make 4 horses pull a cart - I don't know how to make 1024 chickens do it."

▲□▶ ▲□▶ ▲□▶ ▲□▶ □ のQ@

- Enrico Clementi



So how can a GPU accelerate my code?

CFD Code Acceleration on Hybrid Many-Core Architectures

Austen C. Duff

Introduction

GPU Computing Background Related Work

Accelerating FUN3D

Test Problems

Results

Speedup Scaling Discussion

Conclusion

Fine Grain Data Parallelism

 Most high end CFD codes are already optimized for large scale 'coarse grained' parallel computation

▲□▶ ▲□▶ ▲□▶ ▲□▶ ▲□ ● ● ●

- Must seek fine grained data parallel tasks
- If these opportunities exist, the code can benefit from unprecedented levels of mass parallelism



GPU Programming Languages/Software

CFD Code Acceleration on Hybrid Many-Core Architectures

Austen C. Duffy

Introduction

GPU Computing Background Related Work

Accelerating FUN3D

Test Problems

Results

Speedup Scaling Discussion

Conclusion

There have been numerous low level, difficult to program languages over the years that left GPU computing almost entirely in the hands of graphics programmers. Recent versions have brought GPU computing to the mainstream.

- OpenGL Cross language graphics API, low level
- CUDA C Nvidia, C language with GPU extensions
- CUDA Fortran PGI wrapper for CUDA C
- BrookGPU Stanford University graphics group compiler, C based w/ GPU extensions
- Stream AMD, based on BrookGPU
- OpenCL New cross platform language for GPUs and multicore CPUs



Fortran to CUDA

CFD Code Acceleration on Hybrid Many-Core Architectures

Austen C. Duffy

Introduction

GPU Computing Background Related Work

Accelerating FUN3D

Test Problems

Results

Speedup Scaling Discussion

Conclusion

Since CUDA is just C with extensions for the GPU, the same mixed language rules apply (remember reverse indexing)

- Fortran A(i,j,k) \rightarrow CUDA A[k*nx*ny+j*nx+i]
- Fortran real(4),real(8) \rightarrow CUDA float,double
- Fortran integer(4) \rightarrow CUDA int
- Fortran function() \rightarrow CUDA function_();
- All arguments passed from Fortran are implicit pointers, but must be declared as such explicitly on the CUDA side

< □ > < 同 > < □ > < □ > < □ > < □ > < □ > < □ > < □ > < □ > < □ > < □ > < □ > < □ > < □ > < □ > < □ > < □ > < □ > < □ > < □ > < □ > < □ > < □ > < □ > < □ > < □ > < □ > < □ > < □ > < □ > < □ > < □ > < □ > < □ > < □ > < □ > < □ > < □ > < □ > < □ > < □ > < □ > < □ > < □ > < □ > < □ > < □ > < □ > < □ > < □ > < □ > < □ > < □ > < □ > < □ > < □ > < □ > < □ > < □ > < □ > < □ > < □ > < □ > < □ > < □ > < □ > < □ > < □ > < □ > < □ > < □ > < □ > < □ > < □ > < □ > < □ > < □ > < □ > < □ > < □ > < □ > < □ > < □ > < □ > < □ > < □ > < □ > < □ > < □ > < □ > < □ > < □ > < □ > < □ > < □ > < □ > < □ > < □ > < □ > < □ > < □ > < □ > < □ > < □ > < □ > < □ > < □ > < □ > < □ > < □ > < □ > < □ > < □ > < □ > < □ > < □ > < □ > < □ > < □ > < □ > < □ > < □ > < □ > < □ > < □ > < □ > < □ > < □ > < □ > < □ > < □ > < □ > < □ > < □ > < □ > < □ > < □ > < □ > < □ > < □ > < □ > < □ > < □ > < □ > < □ > < □ > < □ > < □ > < □ > < □ > < □ > < □ > < □ > < □ > < □ > < □ > < □ > < □ > < □ > < □ > < □ > < □ > < □ > < □ > < □ > < □ > < □ > < □ > < □ > < □ > < □ > < □ > < □ > < □ > < □ > < □ > < □ > < □ > < □ > < □ > < □ > < □ > < □ > < □ > < □ > < □ > < □ > < □ > < □ > < □ > < □ > < □ > < □ > < □ > < □ > < □ > < □ > < □ > < □ > < □ > < □ > < □ > < □ > < □ > < □ > < □ > < □ > < □ > < □ > < □ > < □ > < □ > < □ > < □ > < □ > < □ > < □ > < □ > < □ > < □ > < □ > < □ > < □ > < □ > < □ > < □ > < □ > < □ > < □ > < □ > < □ > < □ > < □ > < □ > < □ > < □ > < □ > < □ > < □ > < □ > < □ > < □ > < □ > < □ > < □ > < □ > < □ > < □ > < □ > < □ > < □ > < □ > < □ > < □ > < □ > < □ > < □ > < □ > < □ > < □ > < □ > < □ > < □ > < □ > < □ > < □ > < □ > < □ > < □ > < □ > < □ > < □ > < □ > < □ > < □ > < □ > < □ > < □ > < □ > < □ > < □ > < □ > < □ > < □ > < □ > < □ > < □ > < □ > < □ > < □ > < □ > < □ > < □ > < □ > < □ > < □ > < □ > < □ > < □ > < □ > < □ > < □ > < □ > < □ > < □ > < □ > < □ > < □ > < □ > < □ > < □ > < □ > < □ > < □ > < □ > < □ > < □ > < □ > < □ > < □ > < □ > < □ > < □ > < □ > < □ > < □ > < □ > < □ > < □ > < □ > < □ > < □ > < □ > < □ > < □ > < □ > < □ > < □ > < □ > <



Simple CUDA Code Example: Vector Addition

CFD Code Acceleration on Hybrid Many-Core Architectures

Austen C. Duffy

Introduction

GPU Computing Background Related Work

Accelerating FUN3D

Test Problems

Results

Timing -Speedup Scaling Discussion

Conclusion

Vector Addition in a parallel section of C code could look like

```
void vect_add(float *a, float *b, float *c, int N)
{
  for (int i=0; i<N; i++){
    c[i]=a[i]+b[i];
  }
}</pre>
```

But with CUDA, you could launch N threads, and each thread computes a single contribution in parallel on the GPU

```
__global__ void vect_add(float *a, float *b, float *c, int N)
{
    int i = threadIdx.x;
    c[i]=a[i]+b[i];
}
```

▲□▶ ▲□▶ ▲□▶ ▲□▶ ▲□ ● ● ●



CUDA Kernels

CFD Code Acceleration on Hybrid Many-Core Architectures

Austen C. Duff

Introduction

GPU Computing Background Related Work

Accelerating FUN3D

Test Problems

Results

Speedup Scaling Discussion

Conclusion

A GPU function is referred to as a kernel. A kernel function is executed in parallel by lightweight threads that are easily created when the kernel starts and destroyed when it finishes. e.g. the kernel call

vect_add <<<1,512>>> (a,b,512);

Launches 1 block of 512 threads to compute the vect_add kernel for a 512 element array. We can have much more complex kernels, and can use 3D arrays mapped to 1D arrays with three dimensional thread indexing.



Advanced CUDA Kernel

CFD Code Acceleration on Hybrid Many-Core Architectures

Austen C. Duffy

```
Introduction
GPU Computing
Background
Related Work
```

FUN3D

Test Problem

Results

Timing -Speedup Scaling Discussion

Conclusion

A more complex example of what CUDA kernels are capable of can be found in Nvidia's sharedABMultiply

NVIDIA CUDA Best Practices Guide. Version 3.0, 2/4/2010



CUDA Thread Blocks/Grids

CFD Code Acceleration on Hybrid Many-Core Architectures

Austen C. Duffy

Introduction

GPU Computing Background Related Work

Accelerating FUN3D

Test Problems

Results

Timing -Speedup Scaling Discussion

Conclusion

Thread block sizes are 3 dimensional, grid sizes are 2 dimensional and are numbered with threadIdx and blockIdx identifiers. Dimensions are given by blockDim and gridDim



CUDA Memory Copies

CFD Code Acceleration on Hybrid Many-Core Architectures

Austen C. Duffy

Introduction

GPU Computing Background Related Work

Accelerating FUN3D

Test Problems

Results

Speedup Scaling Discussion

Conclusion

One must physically move data to the GPU with built in ${\tt cudaMalloc}$ and ${\tt cudaMemcpy}$

```
// Allocate memory for a device copy of 'A' on GPU
cudaMalloc( (void **)&A_device, sizeof(float)*N );
// Make copy of 'A'
cudaMemcpy(A_device,A,sizeof(float)*N,cudaMemcpyHostToDevice);
...
// Copy back GPU updated 'A'
cudaMemcpy(A,A_device,sizeof(float)*N,cudaMemcpyDeviceToHost);
// Free 'A_device'
cudaFree(A_device);
```



CUDA Subroutine

CFD Code Acceleration on Hybrid Many-Core Architectures

Austen C. Duffy

Introduction

GPU Computing Background Related Work

Accelerating FUN3D

Test Problems

Results

Timing -Speedup Scaling Discussion

Conclusion

3

Bringing it all together

```
extern C void fortran_to_cuda_(float *A, int *N)
{
    cudaMalloc( (void **)&A_device, sizeof(float)*N );
    cudaMemcpv(A device,A,sizeof(float)*N,cudaMemcpvHostToDevice);
```

```
dim3 threads(8,8,4);
dim3 blocks(16,8,1);
kernel <<<blocks.threads>>> (A.N);
```

```
cudaMemcpy(A,A_device,sizeof(float)*N,cudaMemcpyDeviceToHost);
cudaFree(A_device);
```

・ロト・「聞ト・「問ト・「問・」 白・



A Note on Realistic Speedup Expectations

CFD Code Acceleration on Hybrid Many-Core Architectures

Austen C. Duffy

Introduction

GPU Computing Background Related Work

Accelerating FUN3D

Test Problems

Results

Speedup Scaling Discussion

Conclusion

GPU performance results have shown multiple orders of magnitude speedup for some problems. In a realistic high performance CFD setting these numbers will be rather difficult to achieve. Reasons for this include

- Quality CFD codes don't typically use dense linear algebra, slower converging embarrassingly parallel iterative solvers (e.g. Jacobi) or fully explicit solvers with small time step constraints. These algorithms will see the biggest performance gains on a GPU.
- CFD codes are typically run in parallel and hence require external communication, necessitating large numbers of costly CPU-GPU data transfers. This also means that complete iterative solves cannot be entirely completed on the GPU
- High end codes are highly optimized for a CPU, providing less opportunity for dramatic speedup.



Related Work

CFD Code Acceleration on Hybrid Many-Core Architectures

Austen C. Duff

Introduction GPU Computing Background Related Work

Accelerating FUN3D

Test Problems

Results

Speedup Scaling Discussion

Conclusion

GPU acceleration has been extensively studied in numerous areas of computational science, engineering and finance. Some notes relevant here

- Most works to date have only considered single core single GPU scenarios
- Many avoid the use of double precision
- Limited research has been done with high end CFD codes on GPU clusters

▲ロト ▲帰 ト ▲ヨト ▲ヨト - ヨ - の々ぐ

No works to date have considered GPU sharing



Unstructured-Compressible

CFD Code Acceleration on Hybrid Many-Core Architectures

Austen C. Duff

Introduction GPU Computing Background Related Work

Accelerating FUN3D

Test Problems

Results

Speedup Scaling Discussion

Conclusion

A. Corrigan, F. Camelli, R. Lohner, J. Wallin, Running unstructured grid based CFD solvers on modern graphics hardware, in: 19th AIAA CFD Conference, San Antonio, Texas, USA.

Unstructured compressible Euler solver

- Explicit Runge-Kutta time stepping scheme
- Supersonic missile and wing test problems
- Averaged about 33X speedup single precision, 6X double with a Tesla C1060 over a single CPU core

・
 ・
 ・
 ・
 ・
 ・
 ・
 ・
 ・
 ・
 ・
 ・
 ・
 ・
 ・
 ・
 ・
 ・
 ・
 ・
 ・
 ・
 ・
 ・
 ・
 ・
 ・
 ・
 ・
 ・
 ・
 ・
 ・
 ・
 ・
 ・
 ・
 ・
 ・
 ・
 ・
 ・
 ・
 ・
 ・
 ・
 ・
 ・
 ・
 ・
 ・
 ・
 ・
 ・
 ・
 ・
 ・
 ・
 ・
 ・
 ・
 ・
 ・
 ・
 ・
 ・
 ・
 ・
 ・
 ・
 ・
 ・
 ・
 ・
 ・
 ・
 ・
 ・
 ・
 ・
 ・
 ・
 ・
 ・
 ・
 ・
 ・
 ・
 ・
 ・
 ・
 ・
 ・
 ・
 ・
 ・
 ・
 ・
 ・
 ・
 ・
 ・
 ・
 ・
 ・
 ・
 ・
 ・
 ・
 ・
 ・
 ・
 ・
 ・
 ・
 ・
 ・
 ・
 ・
 ・
 ・
 ・
 ・
 ・
 ・
 ・
 ・
 ・
 ・
 ・
 ・
 ・
 ・
 ・
 ・
 ・



Structured-Compressible

CFD Code Acceleration on Hybrid Many-Core Architectures

Austen C. Duff

Introduction GPU Computing Background Related Work

Accelerating FUN3D

Test Problems

Results

Speedup Scaling Discussion

Conclusion

E. Elsen, P. LeGresley, E. Darve, Large calculation of the flow over a hypersonic vehicle using a GPU, J. Comp. Phys. 227 (2008) 10148-10161.

- Block structured compressible Euler, explicit Runge-Kutta
- Used BrookGPU with texture memory
- Hypersonic wing and vehicle test problems
- Achieved 15-40X speedup SP with -O2 optimization for 8800 GTX over a single CPU core

▲□▶ ▲□▶ ▲□▶ ▲□▶ ▲□ ● ● ●



NASA OVERFLOW

CFD Code Acceleration on Hybrid Many-Core Architectures

Austen C. Duffy

Introduction GPU Computing Background Related Work

Accelerating FUN3D

Test Problems

Results

Speedup Scaling Discussion

Conclusion

D. C. Jesperson, Acceleration of a CFD Code with a GPU, NAS Technical Report NAS-09-003, NASA Ames Research Center, 2009.

Structured RANS, Implicit SSOR

- Only considered 1 CPU core, 1 GPU, NO MPI
- Replaced 64 bit SSOR with a 32 bit Jacobi method on GPU
- Achieved 2.5-3X speedup (SP-GPU over DP-CPU) using GTX 8800 and Tesla C1060 over a single CPU core



CFD on GPU Clusters

CFD Code Acceleration on Hybrid Many-Core Architectures

Austen C. Duffy

Introduction GPU Computing Background Related Work

Accelerating FUN3D

Test Problems

Results

Timing -Speedup Scaling Discussion

Conclusion

E. H. Phillips, Y. Zhang, R. L. Davis, J. D. Owens, Rapid aerodynamic performance prediction on a cluster of graphics processing units, in: Proceedings of the 47th AIAA Aerospace Sciences Meeting, Orlando, Florida, USA.

- Compressible structured MBFLO code
- 88X over 1 core for a compressible block structured solver on 16 GPU cluster

D. Jacobsen, J. Thibault, I. Senocak, An MPI-CUDA implementation for massively parallel incompressible flow computations on multi-GPU clusters, in: 48th AIAA Aerospace Sciences Meeting, Orlando, Florida, USA.

- Incompressible, Jacobi iterative solver for projection step
- 130X speedup over 8 cpu cores on a 128 Tesla C1060 cluster



Finite Elements on GPU clusters

CFD Code Acceleration on Hybrid Many-Core Architectures

Austen C. Duffy

Introduction GPU Computing Background Related Work

Accelerating FUN3D

Test Problems

Results

Speedup Scaling Discussion

Conclusion

D. Göddeke, R. Strzodka, J. Mohd-Yusof, P. McCormick, S. H. Buijssen, M. Grajewski, S. Turek, Exploring weak scalability for FEM calculations on a GPU enhanced cluster, Parallel Computing 33 (2007) 685-699.

D. Göddeke, R. Strzodka, J. Mohd-Yusof, P. McCormick, H. Wobker, C. Becker, S. Turek, Using GPUs to improve multigrid solver performance on a cluster, International Journal of Computational Science and Engineering 4 (2008) 36-55.

D. Göddeke, S. H. Buijssen, H. Wobker, S. Turek, GPU acceleration of an unmodified parallel finite element Navier-Stokes solver, in: High Performance Computing and Simulation 2009, Leipzig, Germany.



Outline

CFD Code Acceleration on Hybrid Many-Core Architectures

Austen C. Duffy

Introduction GPU Computing Background Related Work

Accelerating FUN3D

Test Problems

Results

Speedup Scaling Discussion

Conclusion

1 Introduction

GPU Computing Background

▲ロト ▲帰 ト ▲ヨト ▲ヨト - ヨ - の々ぐ

Related Work

2 Accelerating FUN3D

B Test Problem

Results

- Timing Speedup
- Scaling
- Discussion

5 Conclusion



FUN3D Background

CFD Code Acceleration on Hybrid Many-Core Architectures

Austen C. Duffy

Introduction GPU Computing Background Related Work

Accelerating FUN3D

Test Problems

Results

Speedup Scaling Discussion

Conclusion

- Unstructured Navier-Stokes, all flow regimes, adjoint, design optimization
- Used by many groups in industry, academia, DoD, and other government agencies
- Started out as an unstructured fluids research code in the late 1980's

▲□▶ ▲□▶ ▲□▶ ▲□▶ ▲□ ● ● ●

- Has evolved into a production level status code
- http://fun3d.larc.nasa.gov



FUN3D Numerical Methods

CFD Code Acceleration on Hybrid Many-Core Architectures

Austen C. Duffy

- Introduction GPU Computing Background Related Work
- Accelerating FUN3D
- Test Problems
- Results
- Speedup Scaling Discussion
- Conclusion

- Node Based Finite Volume Scheme
- Colored Gauss-Seidel (GS) Point Implicit Solver
- Grid partitioning done with Metis and ParMetis ¹

¹G. Karypis, V. Kumar, Multilevel k-way partitioning scheme for irregular graphs, J. Parallel Distrib. Comput. 48 (1998) 96-129.



FUN3D Scaling



Austen C. Duffy

Introduction GPU Computin Background

Accelerating FUN3D

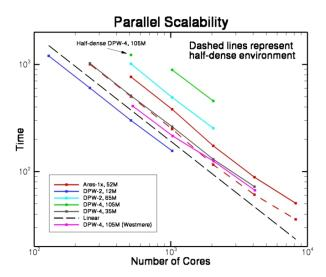
Test Problems

Results

Speedup Scaling

Discussion

Conclusion



◆□▶ ◆□▶ ◆三▶ ◆三▶ 三三 - のへで、



Accelerator Model w/ Distributed GPU Sharing

CFD Code Acceleration on Hybrid Many-Core Architectures

Austen C. Duffy

Introduction GPU Computing Background Related Work

Accelerating FUN3D

Test Problems

Results

Speedup Scaling Discussion

Conclusion

- Accelerator Model: Port a relatively small piece of CPU code containing a high level of data parallelism to GPU code
- We have inserted various CUDA C subroutines into the FUN3D point_solve_5 (PS5) subroutine which replace the CPU computation when an appropriate GPU is available.
- These new routines are capable of sharing a GPU which receives distributed work in parallel from each thread.

・
 ・
 ・
 ・
 ・
 ・
 ・
 ・
 ・
 ・
 ・
 ・
 ・
 ・
 ・
 ・
 ・
 ・
 ・
 ・
 ・
 ・
 ・
 ・
 ・
 ・
 ・
 ・
 ・
 ・
 ・
 ・
 ・
 ・
 ・
 ・
 ・
 ・
 ・
 ・
 ・
 ・
 ・
 ・
 ・
 ・
 ・
 ・
 ・
 ・
 ・
 ・
 ・
 ・
 ・
 ・
 ・
 ・
 ・
 ・
 ・
 ・
 ・
 ・
 ・
 ・
 ・
 ・
 ・
 ・
 ・
 ・
 ・
 ・
 ・
 ・
 ・
 ・
 ・
 ・
 ・
 ・
 ・
 ・
 ・
 ・
 ・
 ・
 ・
 ・
 ・
 ・
 ・
 ・
 ・
 ・
 ・
 ・
 ・
 ・
 ・
 ・
 ・
 ・
 ・
 ・
 ・
 ・
 ・
 ・
 ・
 ・
 ・
 ・
 ・
 ・
 ・
 ・
 ・
 ・
 ・
 ・
 ・
 ・
 ・
 ・
 ・
 ・
 ・
 ・
 ・
 ・
 ・
 ・
 ・
 ・

Our distributed GPU sharing model is a novel concept



Colored GS Iteration

CFD Code Acceleration on Hybrid Many-Core Architectures

Austen C. Duffy

Introduction GPU Computing Background Related Work

Accelerating FUN3D

Test Problems

Results

Timing -Speedup Scaling Discussion

Conclusion

The colored GS point_solve iterations generally resemble

for color = 1 to maxcolor_sweeps do // Do RHS 5x5 solve on color b(:) = residual(:)**for** n = start to end **do** 1. Compute off diagonal contributions for i = istart to iend do $b_i = b_i - \sum_{i \neq i} A_{i,i} * x_{icol}$ (SP) end for 2. Compute 5x5 forward solve (DP) 3. Compute 5x5 back solve (DP) 4. Compute sum contribution, update RHS (MP)

end for

// End color, do MPI communication MPI xfer

end for



GPU Mapping

CFD Code Acceleration on Hybrid Many-Core Architectures

Austen C. Duff

Introduction GPU Computing Background Related Work

Accelerating FUN3D

Test Problems

Results

Speedup Scaling Discussion

Conclusion

To map PS5 to the GPU, we simply let n parallel threads replace the sequential RHS solve via a kernel function

for color = 1 to maxcolor_sweeps do
 // Launch n/8+1 blocks of 8 threads
 ps5_kernel <<<n/8+1,8>>> ();
 // End color, do MPI communication
 MPI xfer
end for

We have replaced a sequential loop of n iterations with n parallel thread computations. n is in the 10,000's to 100,000's for our problems.

< ロ > < 同 > < E > < E > < E > の Q @



CUDA Subroutines

CFD Code Acceleration on Hybrid Many-Core Architectures

Austen C. Duffy

Introduction GPU Computing Background Related Work

Accelerating FUN3D

- Test Problems
- Results
- Timing -Speedup Scaling Discussion
- Conclusion

- gs_gpu : The first subroutine is for a straightforward 1 core 1 GPU setup where the entire GS solve is done in CUDA.
- gs_mpi0 : This case is identical to that above in terms of the GPU kernel, however, it assumes that an MPI communication is required at the end of each color.
- gs_mpi1 : This subroutine is the first to consider the effects of GPU sharing, by attempting to reduce the kernel size and distribute a small portion of the workload to the CPU.
- gs_mpi2 : The final subroutine was designed to execute with many threads sharing a single GPU. It shares a substantial amount of computation with the CPU, and also eliminates all double precision calculations from the GPU side.



Outline

CFD Code Acceleration on Hybrid Many-Core Architectures

Austen C. Duffy

Introduction GPU Computin Background

Accelerating FUN3D

Test Problems

Results

Timing -Speedup Scaling Discussion

Conclusion

1 Introduction

GPU Computing Background

▲ロト ▲帰 ト ▲ヨト ▲ヨト - ヨ - の々ぐ

Related Work

Accelerating FUN3D

3 Test Problems

Results

- Timing Speedup
- Scaling
- Discussion

5 Conclusion



Test Problem 1

CFD Code Acceleration on Hybrid Many-Core Architectures

Austen C. Duffy

Introduction GPU Computin Background

Accelerating FUN3D

Test Problems

Results

Timing -Speedup Scaling Discussion

Conclusion

Simple wing-body geometry originating from the LaRC vgrid/tetruss training. It is a pure tetrahedral grid, with triangular boundary faces.

- 339206 Nodes
- 1995247 Cells
- 37834 Boundary Faces

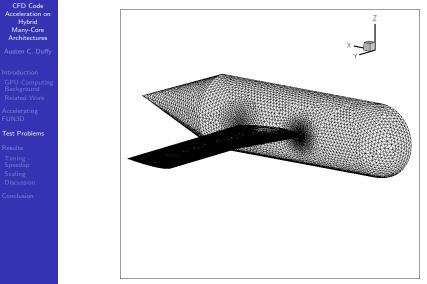
Node Partitioning:

Proc #	1 Core	2 Cores	4 Cores	8 Cores
0	339206	168161	85339	42824
1		171045	84626	40608
2			84861	42828
3			84380	42622
4				42555
5				42525
6				42726
7				42518

◆□▶ ◆□▶ ◆□▶ ◆□▶ = 三 のへで



Test Problem 1 - Grid





Test Problem 1 - GPU Pres Solution

CFD Code Acceleration on Hybrid Many-Core Architectures

Austen C. Duffy

Introduction GPU Computing Background Related Work

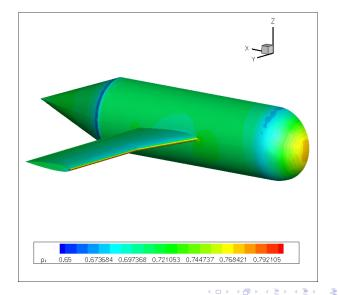
Accelerating FUN3D

Test Problems

Results

Speedup Scaling

Conclusion



- **୬** ୯. ୯



Test Problems 2 and 3

CFD Code Acceleration on Hybrid Many-Core Architectures

Austen C. Duffy

Introduction GPU Computing Background Related Work

Accelerating FUN3D

Test Problems

Results

Speedup Scaling Discussion

Conclusion

These test problems are used strictly for their node sizes in order to test PS5 run times, limited information will be given.

Test Problem 2: DLR-F6, 650,000 Nodes

■ Test Problem 3: Wing Leading-Edge, 900,000 Nodes

Node partitioning distributions are comparable to problem 1

◆□▶ ◆□▶ ◆□▶ ◆□▶ → □ ● ○○○



Test Problem 4

CFD Code Acceleration on Hybrid Many-Core Architectures

Austen C. Duffy

Introduction

GPU Computing Background Related Work

Accelerating FUN3D

Test Problems

Results

Speedup Scaling Discussion

Conclusion

DLR-F6 Wing-Body Configuration from the second international AIAA Drag Prediction Workshop (DPW-II)

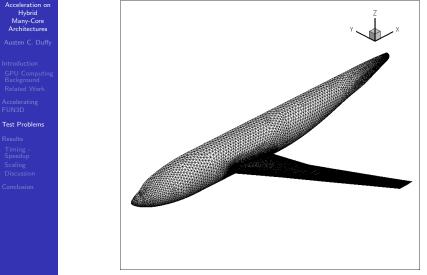
- 1,121,301 Nodes
- 6,558,758 Cells
- 674,338 Viscous Nodes
- 3,826,019 Viscous Cells

E. Lee-Rausch, N. Frink, D. Mavriplis, R. Rausch, W. Milholen, Transonic drag prediction on a DLR-F6 transport configuration using unstructured grid solvers, Computers & Fluids 38 (2009) 511-532.



CFD Code

Test Problem 4 - Grid



◆□▶ ◆□▶ ◆三▶ ◆三▶ ○三 のへで



Test Machines

CFD Code Acceleration on Hybrid Many-Core Architectures

Austen C. Duffy

Introduction GPU Computing Background Related Work

Accelerating FUN3D

Test Problems

Results

Speedup Scaling Discussion

Conclusion

GTX 480 WS: Intel Xeon 5080 Workstation, NVIDIA GTX 480 CPU: 2 x 2 core @ 3.73 GHz, 2 MB L2

GPU: 1 x 480 core @ 1.4 GHz, 1.6 GB Global Memory

GTX 470 BC: AMD Athlon II Beowulf Cluster, NVIDIA GTX 470

▲ロト ▲帰 ト ▲ヨト ▲ヨト - ヨ - の々ぐ

- CPU: 2 x 4 core @ 2.6 GHz, 2 MB L2
- GPU: 2 × 448 core @ 1.25 GHz, 1.26 GB Global Memory



Outline

CFD Code Acceleration on Hybrid Many-Core Architectures

Austen C. Duffy

Introduction GPU Computir Background

Related Work

FUN3D

Test Problems

Results

Timing -Speedup Scaling Discussion

Conclusion

1 Introduction

GPU Computing Background

▲ロト ▲帰 ト ▲ヨト ▲ヨト - ヨ - の々ぐ

Related Work

Accelerating FUN3D

Test Problems

4 Results

- Timing Speedup
- Scaling
- Discussion

5 Conclusion



Considerations For The Following Timing Results

CFD Code Acceleration on Hybrid Many-Core Architectures

Austen C. Duffy

Introduction

GPU Computing Background Related Work

Accelerating FUN3D

Test Problems

Results

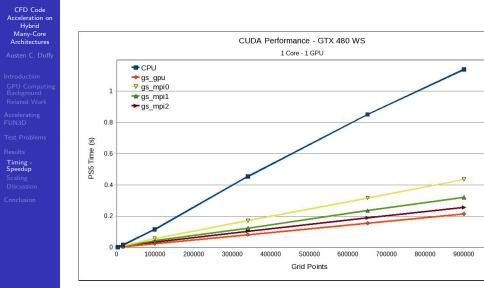
Timing -Speedup Scaling Discussion

Conclusion

- Limited GPU memory size prevents testing with large problem sizes on a single GPU, must distribute across multiple
- For GTX 470 BC, scaling comparisons should be made in a node to node fashion, as cache space and GPU:CPU ratio are preserved
- There are GPU-CPU memory copy costs external to the CUDA C subroutines. These are included in the overall FUN3D time.
- GeForce series cards have detuned double precision capabilities, substantially slowing down gs_gpu, mpi0, and mpi1
- Both Fortran and CUDA compiled with -O2 optimizations



FUN3D Times



▲□▶ ▲□▶ ▲□▶ ▲□▶ ▲□ ● ●



FUN3D Times



Austen C. Duffy

Introduction

GPU Computin Background Related Work

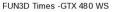
Accelerating FUN3D

Test Problem

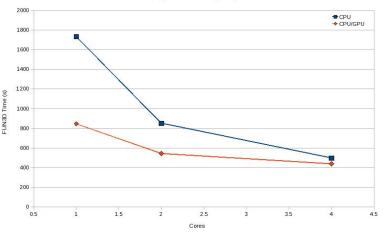
Results

Timing -Speedup Scaling

Conclusion



gs_mpi2 - 340K Wing/Body





FUN3D Times



Austen C. Duffy

Introduction GPU Comput

Background Related Work

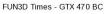
Accelerating FUN3D

Test Problem

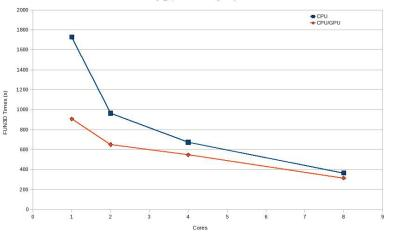
Results

Timing -Speedup Scaling

Conclusion

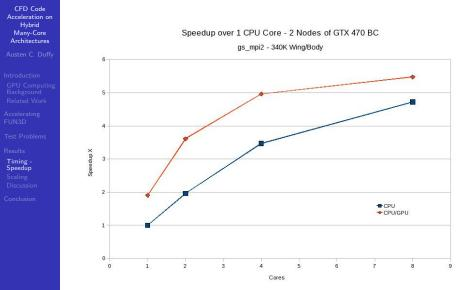


gs_mpi2 - 340K Wing/Body





FUN3D Speedup





Test Problem 1 - gs_gpu

CFD Code Acceleration on Hybrid Many-Core Architectures

GTX 480 WS

gs_gpu	CPU Cores	CPU Time	CPU/GPU Time	Speedup
FUN3D	1	1732.8 s	794.1 s	2.182X
PS5	1	0.455 s	0.082 s	5.549X

GTX

Results

Timing -Speedup Scaling Discussion

Conclusion

GTX 470 BC

gs_gpu	CPU Cores	CPU Time	CPU/GPU Time	Speedup
FUN3D	1	1728.9 s	860.5 s	2.001X
PS5	1	0.437 s	0.092 s	4.750X

▲ロト ▲帰 ト ▲ヨト ▲ヨト - ヨ - の々ぐ

FUN3D = overal FUN3D wall clock time PS5 = CPU time for 1 sweep of PS5 solver



Test Problem 1 - gs_mpi0

CFD Code Acceleration on Hybrid Many-Core Architectures

Austen C. Duffy

Introduction

GPU Computing Background Related Work

Accelerating FUN3D

Test Problems

Results

Timing -Speedup Scaling Discussion

Conclusion

GTX 480 WS - gs_mpi0	Cores	CPU	CPU/GPU	Speedup
FUN3D	1	1732.8 s	1026.5 s	1.688X
PS5	1	0.455 s	0.170 s	2.676X
FUN3D	2	850.6 s	744.5 s	1.143X
PS5	2	0.216 s	0.164 s	1.317X
FUN3D	4	496.0 s	648.1 s	0.758X
PS5	4	0.125 s	0.167 s	0.727X

▲ロト ▲帰 ト ▲ヨト ▲ヨト - ヨ - の々ぐ

FUN3D = overal FUN3D wall clock time PS5 = CPU time for 1 sweep of PS5 solver



Test Problem 1 - gs_mpi0 - GTX 470 BC

CFD Code Acceleration on Hybrid Many-Core Architectures

Timing -Speedup 1 Node (1 GPU)

gs_mpi0	Cores	CPU	CPU/GPU	Speedup
FUN3D	1	1728.9 s	1137.1 s	1.568X
PS5	1	0.437 s	0.197 s	2.218X
FUN3D	2	963.9 s	882.15 s	1.093X
PS5	2	0.240 s	0.193 s	1.244X
FUN3D	4	674.3 s	786.5 s	0.857X
PS5	4	0.172 s	0.197 s	0.873X

2 Nodes (2 GPUs)

gs_mpi0	Cores	CPU	CPU/GPU	Speedup			
FUN3D	2	888.1 s	596.2 s	1.490X			
PS5	2	0.221 s	0.104 s	2.125X			
FUN3D	4	498.8 s	482.9 s	1.033X			
PS5	4	0.121 s	0.104 s	1.163X			
FUN3D	8	366.0 s	441.6 s	0.829X			
PS5	8	0.088 s	0.109 s	0.807X			
くロマ (雪) (中) (日)							

200



Test Problem 1 - gs_mpi1

CFD Code Acceleration on Hybrid Many-Core Architectures

Austen C. Duffy

GPU Computing Background Related Work

Accelerating FUN3D

Test Problems

Results

Timing -Speedup Scaling Discussion

Conclusion

GTX 480 WS - gs_mpi1	Cores	CPU	CPU/GPU	Speedup
FUN3D	1	1732.8 s	912.0 s	1.900X
PS5	1	0.455 s	0.128 s	3.555X
FUN3D	2	850.6 s	626.4 s	1.358X
PS5	2	0.216 s	0.118 s	1.831X
FUN3D	4	496.0 s	528.1 s	0.939X
PS5	4	0.125 s	0.123 s	1.016X

▲ロト ▲帰 ト ▲ヨト ▲ヨト - ヨ - の々ぐ

FUN3D = overal FUN3D wall clock time PS5 = CPU time for 1 sweep of PS5 solver



Test Problem 1 - gs_mpi1 - GTX 470 BC

CFD Code Acceleration on Hybrid Many-Core Architectures

Austen C. Duffy

Introduction

GPU Computing Background Related Work

Accelerating FUN3D

Test Problems

Results

Timing -Speedup Scaling Discussion

Conclusion

1 Node (1 GPU)

	gs_mpi1	Cores	CPU	CPU/GPU	Speedup
ĺ	FUN3D	1	1728.9 s	1011.7 s	1.709X
	PS5	1	0.437 s	0.149 s	2.933X
Ì	FUN3D	2	963.9 s	754.7 s	1.277X
	PS5	2	0.240 s	0.142 s	1.690X
Ì	FUN3D	4	674.3 s	669.0 s	1.008X
	PS5	4	0.172 s	0.148 s	1.162X

2 Nodes (2 GPUs)

gs_mpi1	Cores	CPU	CPU/GPU	Speedup			
FUN3D	2	881.1 s	522.2 s	1.687X			
PS5	2	0.221 s	0.080 s	2.763X			
FUN3D	4	498.8 s	405.2 s	1.231X			
PS5	4	0.121 s	0.079 s	1.532X			
FUN3D	8	366.0 s	369.3 s	0.991X			
PS5	8	0.088 s	0.082 s	1.073X			
ヘボマ ヘボマ ヘ 見マ ヘ 日 マ							

900



Test Problem 1 - gs_mpi2

CFD Code Acceleration on Hybrid Many-Core Architectures

Austen C. Duffy

Introduction

GPU Computing Background Related Work

Accelerating FUN3D

Test Problems

Results

Timing -Speedup Scaling Discussion

Conclusion

GTX 480 WS - gs_mpi2	Cores	CPU	CPU/GPU	Speedup
FUN3D	1	1732.8 s	845.7 s	2.049X
PS5	1	0.455 s	0.104 s	4.375X
FUN3D	2	850.6 s	543.5 s	1.565X
PS5	2	0.216 s	0.087 s	2.483X
FUN3D	4	496.0 s	438.3 s	1.132X
PS5	4	0.125 s	0.092 s	1.359X

▲ロト ▲帰 ト ▲ヨト ▲ヨト - ヨ - の々ぐ

FUN3D = overal FUN3D wall clock time PS5 = CPU time for 1 sweep of PS5 solver



Test Problem 1 - gs_mpi2 - GTX 470 BC

CFD Code Acceleration on Hybrid Many-Core Architectures

Architectures

Introduction

GPU Computing Background Related Work

Accelerating FUN3D

Test Problems

Results

Timing -Speedup Scaling Discussion

Conclusion

gs_mpi2	Cores	CPU	CPU/GPU	Speedup
FUN3D	1	1728.9 s	908.1 s	1.904X
PS5	1	0.437 s	0.113 s	3.867X
FUN3D	2	963.9 s	651.4 s	1.480X
PS5	2	0.240 s	0.105 s	2.286X
FUN3D	4	674.3 s	548.3 s	1.230X
PS5	4	0.172 s	0.109 s	1.578X

2 Nodes (2 GPUs)

1 Node (1 GPU)

ĺ	gs_mpi2	Cores	CPU	CPU/GPU	Speedup
Ì	FUN3D	2	881.1 s	478.8 s	1.840X
	PS5	2	0.221 s	0.061 s	3.623X
Ì	FUN3D	4	498.8 s	348.4 s	1.432X
	PS5	4	0.121 s	0.059 s	2.051X
Ì	FUN3D	8	366.0 s	315.8 s	1.159X
	PS5	8	0.088 s	0.063 s	1.397X

▲□▶ ▲圖▶ ▲匡▶ ▲匡▶ ― 匡 … のへ⊙



Test Problem 2 - gs_gpu

CFD Code Acceleration on Hybrid Many-Core Architectures

Austen C. Duff

Introduction

GPU Computing Background Related Work

Accelerating FUN3D

Test Problems

Results

Timing -Speedup Scaling Discussion

Conclusion

GTX 480 WS:

	gs_mpi2	Cores	CPU	CPU/GPU	Speedup
[PS5	1	0.851 s	0.155 s	5.490X

GTX 470 BC:

gs_mpi2	Cores	CPU	CPU/GPU	Speedup
PS5	1	0.822 s	0.174 s	4.724X

▲ロト ▲帰 ト ▲ヨト ▲ヨト - ヨ - の々ぐ

 $\mathsf{PS5} = \mathsf{CPU}$ time for 1 sweep of $\mathsf{PS5}$ solver



Test Problem 2 - gs_mpi2

CFD Code Acceleration on Hybrid Many-Core Architectures

Austen C. Duffy

Introduction

GPU Computing Background Related Work

Accelerating FUN3D

Test Problems

Results

Timing -Speedup Scaling Discussion

Conclusion

GTX 480 WS:

gs_mpi2	Cores	CPU	CPU/GPU	Speedup
PS5	1	0.851 s	0.189 s	4.503X
PS5	2	0.402 s	0.152 s	2.645X
PS5	4	0.237 s	0.155 s	1.529X

▲ロト ▲帰 ト ▲ヨト ▲ヨト - ヨ - の々ぐ

PS5 = CPU time for 1 sweep of PS5 solver



Test Problem 2 - gs_mpi2 - GTX 470 BC

CFD Code Acceleration on Hybrid Many-Core Architectures

Timing -Speedup

1 Node (1 GPU)

gs_mpi2	Cores	CPU	CPU/GPU	Speedup
PS5	1	0.822 s	0.215 s	3.823X
PS5	2	0.449 s	0.198 s	2.268X
PS5	4	0.332 s	0.197 s	1.685X

2 Nodes (2 GPUs)

gs_mpi2	Cores	CPU	CPU/GPU	Speedup
PS5	2	0.407 s	0.120 s	3.392X
PS5	4	0.223 s	0.112 s	1.991X
PS5	8	0.165 s	0.115 s	1.435X

 $\mathsf{PS5}=\mathsf{CPU}$ time for 1 sweep of $\mathsf{PS5}$ solver

◆□▶ ◆□▶ ◆□▶ ◆□▶ = 三 のへで



Test Problem 3 - gs_mpi2

CFD Code Acceleration on Hybrid Many-Core Architectures

Timing -Speedup GTX 480 WS:

ſ	gs_mpi2	Cores	CPU	CPU/GPU	Speedup
	PS5	1	1.140 s	0.257 s	4.436X
	PS5	2	0.558 s	0.213 s	2.620X

GTX 470 BC - 2 Nodes (2 GPUs)

gs_mpi2	Cores	CPU	CPU/GPU	Speedup
PS5	2	0.564 s	0.213 s	2.648X
PS5	4	0.316 s	0.179 s	1.765X
PS5	8	0.230 s	0.168 s	1.369X

* M1: GPU Memory is insufficient for sharing among 4 threads, M2: Problem must be split across two GPUs

PS5



Test Problem 4 - gs_mpi2

CFD Code Acceleration on Hybrid Many-Core Architectures

Austen C. Duffy

Introduction

GPU Computing Background Related Work

Accelerating FUN3D

Test Problems

Results

Timing -Speedup Scaling Discussion

Conclusion

GTX 470 BC - 2 Nodes:

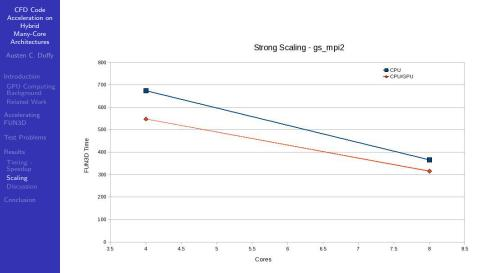
gs_mpi2	Cores	CPU	CPU/GPU	Speedup
PS5	4	0.411 s	0.195 s	2.108X
PS5	8	0.299 s	0.189 s	1.582X

▲ロト ▲帰 ト ▲ヨト ▲ヨト - ヨ - の々ぐ

PS5 = CPU time for 1 sweep of PS5 solver



Strong Scaling - 340,000 Nodes





Strong Scaling - All



Austen C. Duffy

Introduction

GPU Computin Background Related Work

Accelerating FUN3D

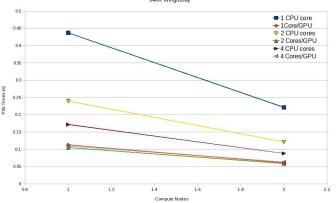
Test Problems

Results

Speedup Scaling

Discussion

Conclusion



Strong Scaling - GTX 470 BC 340K Wing/Body

▲□▶ ▲□▶ ▲□▶ ▲□▶ ▲□ ● のへの



Pseudo-Weak Scaling - Points per node

CFD Code Acceleration on Hybrid Many-Core Architectures

Austen C. Duffy

Introduction

GPU Computing Background Related Work

Accelerating FUN3D

Test Problem

Results

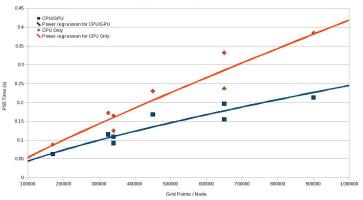
Speedup

Scaling Discussion

Conclusion









Discussion

CFD Code Acceleration on Hybrid Many-Core Architectures

Austen C. Duffy

Introduction GPU Computing Background Related Work

Accelerating FUN3D

Test Problems

Results

Speedup Scaling Discussion

Conclusion

- FUN3D can be accelerated with up to 4 processor cores sharing a single low price GeForce series GPU
- We expect better acceleration with more cores per processor on a Tesla C2050 (much faster DP)
- For each additional core, there is a reduction in available memory of approximately 66 MB
- For problem 3, a GTX 480 runs out of memory when attempting to go from 2 to 4 cores per GPU with gs_mpi2
- Lack of a fast double precision GPU will require one to use the gs_mpi2 routine in a parallel setting

◆□▶ ◆□▶ ◆□▶ ◆□▶ → □ ● ○○○



Discussion

CFD Code Acceleration on Hybrid Many-Core Architectures

Austen C. Duffy

Introduction

GPU Computing Background Related Work

Accelerating FUN3D

Test Problems

Results

Timing -Speedup Scaling Discussion

Conclusion

- The gs_gpu CUDA routine could benefit from moving the sweeping steps to inside the PS5 subroutine, resulting in only 1 data transfer per iteration. We would expect to see a speed increase of up to 7X for test problem 1, but it would only benefit the single core case.
- We have also tested problem 1 with gs_gpu on a GT 240 card on the headnode of machine 2, which could only achieve 1.27X speedup for PS5 in single precision
- With data from only two nodes of the GTX 470 BC machine, it appears that CPU/GPU times do not scale as well in the strong sense as strict CPU times, but it looks like weak scaling may be better.



Discussion

CFD Code Acceleration on Hybrid Many-Core Architectures

Austen C. Duffy

Introduction GPU Computing Background Related Work

Accelerating FUN3D

Test Problems

Results

Speedup Scaling Discussion

Conclusion

What stops PS5 from realizing 100X speedup? We can use tens of thousands of threads in a highly parallel fashion but...

- Communication requirement forces additional CPU/GPU memory transfers between colors and PS5 iterations - We need much faster transfer speeds, either from improved PCI or some new technology.
- Unable to use fast shared memory We will likely never overcome this due to the unstructured nature of this code, and relatively small shared memory space.
- Need more cache space GPU is working with 768 KB L2 total, CPU has 512-1024 KB per core. GPUs can quickly catch up here.



Outline

CFD Code Acceleration on Hybrid Many-Core Architectures

Austen C. Duffy

Introduction

GPU Computin Background Related Work

Accelerating FUN3D

Test Problem

Results

Speedup Scaling Discussion

Conclusion

1 Introduction

GPU Computing Background

▲ロト ▲帰 ト ▲ヨト ▲ヨト - ヨ - の々ぐ

Related Work

Accelerating FUN3D

3 Test Problems

Results

- Timing Speedup
- Scaling
- Discussion

5 Conclusion



Numbers Summary

CFD Code Acceleration on Hybrid Many-Core Architectures

Austen C. Duffy

Introduction GPU Computing Background Related Work

Accelerating FUN3D

Test Problems

Results

Speedup Scaling Discussion

Conclusion

- PS5 speedup of 4.5X to 5.5X with 1 GeForce GTX 480 GPU per core
- Overall FUN3D code speedup of 2X
- Could be substantially higher with 20x20 block solves (higher order methods, generic-gas mixtures, finite-rate chemistry, etc.)

・ロト ・ 一下・ ・ ヨト・

- 10



Conclusions

CFD Code Acceleration on Hybrid Many-Core Architectures

Austen C. Duffy

Introduction GPU Computing Background

Accelerating FUN3D

Test Problems

Results

Speedup Scaling Discussion

Conclusion

- We have shown that distributed GPU sharing can be used as an effective model when scaling on hybrid clusters
- The need to communicate across processors forces additional CPU-GPU data transfers, which severely limit performance gains
- GPU memory size can be a limiting factor in particular applications
- Larger L1 and L2 cache sizes in future generations will improve performance for unstructured codes

・
 ・
 ・
 ・
 ・
 ・
 ・
 ・
 ・
 ・
 ・
 ・
 ・
 ・
 ・
 ・
 ・
 ・
 ・
 ・
 ・
 ・
 ・
 ・
 ・
 ・
 ・
 ・
 ・
 ・
 ・
 ・
 ・
 ・
 ・
 ・
 ・
 ・
 ・
 ・
 ・
 ・
 ・
 ・
 ・
 ・
 ・
 ・
 ・
 ・
 ・
 ・
 ・
 ・
 ・
 ・
 ・
 ・
 ・
 ・
 ・
 ・
 ・
 ・
 ・
 ・
 ・
 ・
 ・
 ・
 ・
 ・
 ・
 ・
 ・
 ・
 ・
 ・
 ・
 ・
 ・
 ・
 ・
 ・
 ・
 ・
 ・
 ・
 ・
 ・
 ・
 ・
 ・
 ・
 ・
 ・
 ・
 ・
 ・
 ・
 ・
 ・
 ・
 ・
 ・
 ・
 ・
 ・
 ・
 ・
 ・
 ・
 ・
 ・
 ・
 ・
 ・
 ・
 ・
 ・
 ・
 ・
 ・
 ・
 ・
 ・
 ・
 ・
 ・
 ・
 ・
 ・
 ・
 ・
 ・
 ・



Future Generation GPUs

CFD Code Acceleration on Hybrid Many-Core Architectures

Austen C. Duffy

Introduction GPU Computing Background Related Work

Accelerating FUN3D

Test Problems

Results

Speedup Scaling Discussion

Conclusion

In the next generation of CPUs and GPUs, we may see much more substantial speedup for this code

- GPU core growth should outpace that of CPU cores. GPU chips are substantially larger than CPU chips and have more room to shrink.
- CPU cores will likely have lower clock speeds when they break out into many-cores (see AMD's 12 core Opteron)
- CPUs will likely maintain current cache/core ratios, GPUs could exceed theirs (next slide)
- And ... hopefully we will have faster data transfer technology (new PCI?) and/or global memory access (GDDR6?).



Future Generation GPUs

CFD Code Acceleration on Hybrid Many-Core Architectures

Austen C. Duffy

Introduction

GPU Computing Background Related Work

Accelerating FUN3D

Test Problem

Results

Speedup Scaling Discussion

Conclusion

Each generation of GPUs has provided more cores, larger 'cache' sizes and faster memory access.

Arch.	Cores	L1	L2	Mem Acc.
G80	112	16 KB ¹	128 KB ²	57.6 GB/s GDDR3
GT200	240	24 KB ¹	256 KB ²	102 GB/s GDDR3
Fermi	448	48/16 KB 3	768 KB	144 GB/s GDDR5

- G80 Geforce 8800 GT
- GT200 Tesla C1060
- Fermi Tesla C2050
- 1 = shared memory, 2 = texture cache, 3 = configurable L1/Shared memory

▲ロト ▲帰 ト ▲ヨト ▲ヨト - ヨ - の々ぐ



Future Work - FUN3D

CFD Code Acceleration on Hybrid Many-Core Architectures

Austen C. Duffy

- Introduction GPU Computin
- Background Related Work
- Accelerating FUN3D
- Test Problems
- Results
- Timing -Speedup Scaling Discussion
- Conclusion

- Testing on a Tesla C2050 card
- Testing on a large hybrid cluster
- Porting the other solvers (PS4, PS6, etc.) to CUDA (easy)
- OpenCL porting (more difficult)
- Move Jacobian computation to GPU (much more difficult)

◆□▶ ◆□▶ ◆□▶ ◆□▶ → □ ● ○○○

• Other routines, other accelerators (Cell Processors) ???



CFD Code Acceleration on Hybrid Many-Core Architectures

Austen C. Duffy

Introduction GPU Computir Background

Accelerating FUN3D

Test Problems

Results

Speedup Scaling Discussion

Conclusion

Questions?

◆□▶ ◆□▶ ◆臣▶ ◆臣▶ 三臣 - のへぐ